







### A HISTORY OF MOVING DREAMS FORWARD



### The best car JUST GOT BETTER

The all new Drive<sup>2</sup> features bold new colors and new body styling, it's more luxurious, and offers more value than ever. And as if that weren't enough, we've built in new features and equipment designed specifically for your player's comfort and convenience – in fact, after your players experience the difference, they won't want to play without it.





### All the features A MODERN GOLFER could WANT



At Yamaha, we're innovating with the modern golfer in mind, and we've created something completely new – the Drive<sup>2</sup>. With bold new colors and new body styling, it looks better than ever, but the biggest change is the one you don't see – a smoother ride.





### LARGER BAGWELL

Our new larger, more spacious bagwell holds two staff bags comfortably and securely.



**FRONT SUSPENSION** Fully independent front suspension for maximum

performance and comfort.

Designed for more comfort and better handling.

**NEWLY REDESIGNED STEERING WHEELS** 



Standard Steering Wheel. (Drive<sup>2</sup> Carb and Drive<sup>2</sup> DC Models)



Padded Steering Wheel. (QuieTech EFI and PowerTech AC Models)



### **CLIMAGUARD™ TOP**

Protection from the elements, 360° dual gutter system with rain drain and clog-proof downspouts, 33% larger than the nearest competitor.

### **MODERN COLORS**





### TWO USB CONNECTIONS

(OPTIONAL)

To maintain power and stay charged. Built right into the dash.



### **AUTOMOTIVE STYLE DASH**

Our newly designed dash has more room, larger cup holders, and a place for two range finders and mobile devices.



### STORAGE BIN WITH NO-SLIP MAT

34% larger to keep more valuables in place.



### LARGER REAR ACCESS PANEL

382% larger for ease of maintenance and cleaning.



### LARGER SWEATER BASKET

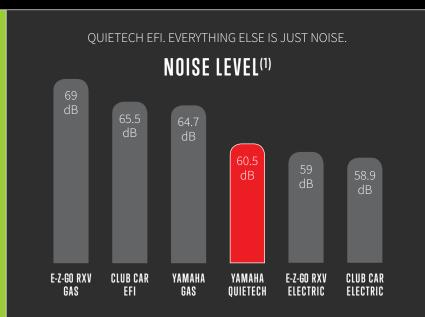
Most storage and designed for easy cleaning.

# A gas car that is ALMOST AS QUIET as an ELECTRIC



The new QuieTech EFI boasts the lowest decibel output of any gas car and features the industry's first-ever Independent Rear Suspension on a golf car. This unprecedented combination ensures your players experience a luxuriously quiet ride. At 45 MPG and less hydrocarbon emissions than the competition, we think you'll agree that choosing QuieTech EFI is the most sound business decision you could make for your golf course.

QUIETECH EFI
COMBINES THE
QUIETNESS OF
ELECTRIC WITH THE
PROFITABILITY AND
DEPENDABILITY
OF GAS.



Industry-first fully Independent Rear Suspension (IRS).



INDUSTRY-BEST

45 MPG\*

Visit YamahaGolfCar.com and use the fuel calculator to see the savings for yourself.

Independent laboratory testing in a fleet environm by Transportation Research Center, Inc. 2015, on model year 2016 cars. 120dB(2)



# Silky smooth ACCELERATION ON every CLIMB



Our new electric Drive<sup>2</sup> puts the power in PowerTech AC. Prepare yourself for an energy-efficient, electric solution that features smooth acceleration and unrivaled hill-climbing ability like you've never experienced before. Our electric cars make battery power synonymous with horsepower, while giving your players a silky smooth ride.



Up to 44% more horsepower than the competition.





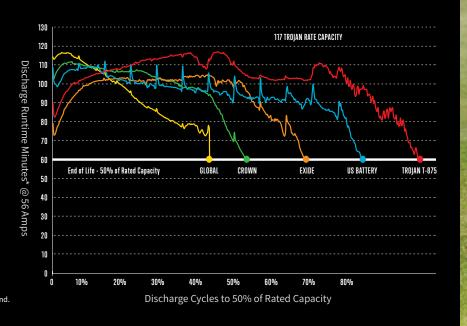


Toyota Industries-built motor Control unit.

### Independent Laboratory Testing 8 Volt Batteries

Yamaha is the only golf car manufacturer that uses industry-best Trojan T-875 batteries as standard equipment.







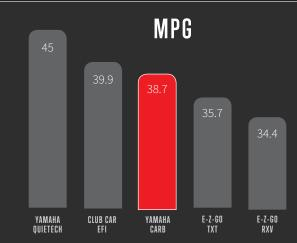
# Low cost of OWNERSHIP AND proven DEPENDABILITY

Love the ROI of gas but don't need the quiet ride of QuieTech EFI? Then our Drive<sup>2</sup> Carb car will fit the bill. Our Yamaha-built engine brings you over 60 years of proven performance featuring a filterless oil system for ease of maintenance. At 357cc's, producing 11.4 horsepower, it's the most fuel efficient carbureted engine in the industry with all the great features built into the Drive<sup>2</sup> line of cars. Now you don't have to choose between luxury and value.

More fuel efficiency for
better value. The Drive<sup>2</sup> Carb
car has comparable fuel
efficiency when compared to
our competitor's EFI model.\*

Visit YamahaGolfCar.com and use the fuel calculator to see the savings for yourself.

\* Independent laboratory testing in a flee environment by Transportation Research



Lower your maintenance cost and damage repairs with Yamaha's industry exclusive removable modular body panels.







# A reliable, **EFFICIENT, SUPERIOR**electric **CAR**

Love the ride of PowerTech AC but don't need all the power? Then our Drive<sup>2</sup> DC car is for you. When your customers demand electric, give them a dependable car that has all the features that today's modern golfers demand. Now with a smaller, quieter, and more efficient electric charger that uses less power out of the wall, the Yamaha Drive<sup>2</sup> DC saves you more money than ever.



Yamaha is the only golf car manufacturer that uses industry-best Trojan T-875 batteries as standard equipment.



Redesigned cradle smooth suspension system for maximum comfort. Featured on all Drive<sup>2</sup> Carb, PowerTech AC, and Drive<sup>2</sup> DC models.



## YAMAHA IS THE EASY CHOICE

Now let's get down to business.

- 1. Do you want a car that lasts the full life of the lease?
- 2. Does your fleet need more hill-climbing ability?
- 3. Is total cost of ownership important to you?
- 4. How important is battery quality to you?
- 5. Do you desire a higher resale value on your fleet investment?

Whatever the question, Yamaha is the answer.

### GAS

Value, reliability and smooth ride.

### **ELECTRIC**

Smooth acceleration with unrivaled luxury.

### **OUIETECH EFI**

Yamaha exclusive QuieTech technology

**Independent Rear Suspension** 

12.8% more miles to the gallon over the competition – 45 MPG\*

Yamaha-built engine

Industry-leading fuel economy

Fewest emissions and up to 76% fewer pollutants than competitors\*

### DRIVE<sup>2</sup> CARB

12.5% more miles to the gallon Over the competition – 38.7 MPG\*

> Fuel efficiency comparable to Our competitors' EFI\*

> > Low cost of maintenance

Cradle smooth suspension system

Strength, endurance and dependability

Durability on wheels

### **POWERTECH AC**

PowerTech AC Drive

Toyota Industries-built motor controller unit

Reliability and proven performance

Cradle smooth suspension system

Industry-leading T-875 Trojan batteries come standard

Best hill-climbing ability

Yamaha-built charger

### DRIVE<sup>2</sup> DC

Yamaha-built charger is smaller, quieter, and ensures maximum efficiency

Industry-leading T-875 Trojan batteries come standard

Yamaha-built motor control unit

Cradle smooth suspension system

Reliability and proven performance

Designed to last the full life of the lease







### Affordable COURSE MANAGEMENT

We offer the industry's leading golf cars and have developed a product to save your course money.

YamaTrack offers so much more than just security and GPS – it's a comprehensive system that allows you to set up geofences to protect eco-sensitive areas, manage your entire operation including the pro shop, cart barn, and maintenance equipment.

And just to make it as easy as possible to begin enjoying all the perks, we offer simple leasing with Yamaha's in-house financing.



### **CAR CONTROL**

- Set geofence zones to control speed and car location on your course.
- Use the Shutdown feature to prevent losses by day, and the Lock down feature for better overnight security.
- Monitor amp hours and car battery conditions automatically to improve fleet rotation and maximize battery life.
- Monitor pace of play to assist with scheduling rounds and optimize marshall activity.
- Use the car tracking feature to show a car's current location or history.
- Control car speed for DC models.

### BACK OFFICE

- Reach your audience with customizable on screen advertising.
   Increase course revenue by sharing advertising opportunities.
- Manage your entire operation including the pro shop, cart barn, and maintenance equipment from any internet-connected device with our web-based system.
- Integrated leasing with Yamaha's in-house financing available, which enables a seamless transaction.
- Generate multiple reports to better manage and maintain your fleet.

### **PLAYERS' APP**

If you have a Yamaha fleet, then we've already built your mobile app for you. Activating the app for your course is easy and convenient, and the mobile-based software allows your players to navigate their round no matter where they are on the course or in the game. The YamaTrack Players' App assures player support is just around the corner, so they can spend more energy on their game.

Customize your course's mobile players' app with your logo.

Accurate course diagrams and the GPS Precise Distance to Pin feature enables players to gauge their shots, for more holes-in-one than ever before.

Food and beverage ordering from the course means a satisfying meal or refreshing beverage is never far away.



### **CUSTOMIZED ACCESSORIES**

### **USB Charging Ports**



Two ports to maintain power and stay charged. Built right into the dash.

### Clip-on Information Holder



Holder allows snap-lock insertion and push-button removal of the information card. Features a UV protected, polycarbonate card holder for durability and strength.

### Self-adhesive Information Holder



Holder keeps pairing sheet. clubhouse menu, or course advertisements dry and in plain

### Club Cover



Our weather-resistant, marine-grade, 600D polyester golf car cover installs quickly, easily, and requires no modification to ClimaGuard™ Suntop.

### Cooler



removable cooler with double wall construction mounts easily on either side of car. Fits six 12 oz. bottles with ice.

### Golf Club/Ball Washer



Easily installed, this high quality Club and Ball Washer can be mounted on the right or left side of car alongside sand bottle.

### Sand Bottle



Our high quality Sand Bottle is available with or without a handle and can be mounted on either

### **Dual Sand Bottles**



Our high quality Dual Sand Bottles are available with or without a handle and can be mounted on either side of car.

Sand Bucket



This high quality Sand Bucket with hinged lid and scoop can be mounted on either side of car.

### **Tow System**



On-board Tow System includes a tow bar mounted on the rear of the car that can be connected, as needed, to the front pivot assembly of another car.

### Optional Black Seat



seat, contoured for the most

### Optional Black Top



ClimaGuard™ top with dual gutters is 33% larger than the nearest competitor.



### Polycarbonate Split Windshield (clear or tinted)





Clear Split Windshield

Tinted Split Windshield

With a contoured bottom designed to hug the front of the vehicle and seal out the elements, this polycarbonate windshield has a flexible hinge that allows the windshield to smoothly fold and lock in place.

### Fleet Numbers



Easy-to-read, UV-resistant, black numbers against gold background. Sold individually or as sets of 10. Numbered sequentially.

### **Custom Club Logos**



Custom branding for your fleet. We place your club logo decal on the golf car hood and incorporate it

**Chrome Kick Plate** 



Includes a sleek, modern, easy to care for kickplate to protect your interior.

### Millennia MA100 Speaker/Amp Package



This Bluetooth® audio kit has no external buttons or lights, giving your golf car a clean look. Includes two speakers and all wiring.

### Wheels

Center stamped with our signature Tuning Fork mark, these mag style wheel covers are the perfect complement to your fleet. Fits all Yamaha models with 8-inch wheels.



DRIVE WHEEL COVER



SANDSTONE METALLIC WHEEL COVER



SILVER METALLIC WHEEL COVER





CHROME WHEEL COVER



WHITE WHEEL COVER



4 SPOKE ALLOY WHEEL AVAILABLE IN 10" & 12" SIZES



14 SPOKE ALLOY WHEEL AVAILABLE IN 10" & 12" SIZES

### **SPECIFICATIONS**

### **OUIETECH EFI & DRIVE<sup>2</sup> CARB**

### DIMENSIONS

OVERALL LENGTH	93.6 in (238 cm)
OVERALL WIDTH	47.3 in (120 cm)
OVERALL HEIGHT (with suntop)	70.2 in (178 cm)
WHEELBASE	64.4 in (164 cm)
FRONT WHEEL TREAD	34.8 in (88 cm)
REAR WHEEL TREAD	QuieTech EFI - 38.3 in (97 cm) Drive <sup>2</sup> Carb - 38.6 in (98 cm)
MINIMUM GROUND CLEARANCE	QuieTech EFI - 4.3 in (11 cm) Drive <sup>2</sup> Carb - 4.1 in (11 cm)
DRY WEIGHT	QuieTech EFI - 720.9 lbs (327 kg) Drive <sup>2</sup> Carb - 681 lbs (309 kg)

### GENERAL

FUEL TANK CAPACITY	5.8 U.S. gal (22 liters)
TIRE SIZE	18 x 8.5 - 8 (4-ply rating)
SEATING CAPACITY	2 persons
AVAILABLE MODEL COLORS	Glacier, Sunstone, Emerald, Garnet, Sandstone Metallic, Moonstone Metallic, Carbon Metallic, Bluestone Metallic, Rich Brown Metallic
AVAILABLE SEAT & SUNTOP COLOR	Standard: Stone Optional: Black
WARRANTY	Standard 4-year limited vehicle warranty
	·

### **ENGINE / DRIVE TRAIN**

ENGINE TYPE	Yamaha-built, 357 cc, low-emission single cylinder 60° incline OHV
OIL CAPACITY	1 liter, 1000 cc (1 U.S. quart)
AIR CLEANER	Two-stage, urethane-foam pre-cleaner, and high-capacity pleated paper cartridge
COOLING SYSTEM	Forced air
STARTING SYSTEM	Starter generator with pedal start system
FUEL SYSTEM	EFI - Electronic Fuel Injection Carb - Carburetor

### CHASSIS

FRAME	HybriCore™ Chassis features a robotic welded automotive ladder-style steel frame protected with a multi-step full-immersion phosphate treatment, electro-deposition epoxy-based coating, and an electrostatic applied polyester/urethane powder topcoat
BODY	Mold-in Polypropylene for Glacier and Sunstone colors. Custom-formulated thermoplastic olefin painted with a two-part top coat of high-luster automotive-grade polyurethane
STEERING	Self-compensating double reduction helical rack-and- pinion
FRONT SUSPENSION	Tru-Trak II™ fully independent automotive-style strut suspension
REAR SUSPENSION	QuieTech EFI: Fully independent automotive-style strut suspension Drive <sup>2</sup> Carb: Swing arm with coil springs over hydraulic shock absorbers
BRAKES	Self-adjusting mechanical, rear wheel drum brakes
BUMPERS	Front and rear 5 mph energy-absorbing bumpers

### PERFORMANCE

MAX SPEED ADJUSTABLE	15.0 mph (24 km/h)
MINIMUM TURNING RADIUS	9.2 ft (2.8 m)

### POWERTECH AC & DRIVE<sup>2</sup> DC

### DIMENSIONS

OVERALL LENGTH	93.6 in (238 cm)
OVERALL WIDTH	47.3 in (120 cm)
OVERALL HEIGHT (with suntop)	70.2 in (178 cm)
WHEELBASE	64.4 in (164 cm)
FRONT WHEEL TREAD	34.8 in (88 cm)
REAR WHEEL TREAD	PowerTech AC - 38.6 in (98 cm) Drive <sup>2</sup> DC - 38.6 in (98 cm)
MINIMUM GROUND CLEARANCE	PowerTech AC - 4.2 in (11 cm) Drive <sup>2</sup> DC - 4.2 in (11 cm)
DRY WEIGHT	PowerTech AC - 620 lbs (281 kg) Drive <sup>2</sup> DC - 602 lbs (273 kg)

### GENERAL

TIRE SIZE	18 x 8.5 - 8 (4-ply rating)
SEATING CAPACITY	2 persons
AVAILABLE MODEL COLORS	Glacier, Sunstone, Emerald, Garnet, Sandstone Metallic, Moonstone Metallic, Carbon Metallic, Bluestone Metallic, Rich Brown Metallic
AVAILABLE SEAT & SUNTOP COLOR	Standard: Stone Optional: Black
WARRANTY	Standard 4-year limited vehicle warranty

### MOTOR / DRIVE TRAIN / POWER SUPPLY

P	MOTOR	48-volt AC Motor
	OUTPUT RATING	6.7 hp for 60 minutes
)werTe	MOTOR CONTROL UNIT	NEOS 350 amp AC controller by Toyota Industries Corporation
ech AC	BATTERIES	Standard: Six 8-volt Trojan T-875 Batteries with HydroLink Watering System Optional: Eight 6-volt Trojan T-105 Batteries

MOTOR	48-volt DC Motor
OUTPUT RATING	3.5 hp (2.6 kW) for 30 minutes
MOTOR CONTROL UNIT	Yamaha-built 270 amp DC controller
BATTERIES	Standard: Six 8-volt Trojan T-875 Batteries with HydroLink Watering System Optional: Eight 6-volt Trojan T-105 Batteries
CHARGER	Yamaha-built automatic microprocessor-based high frequency switching regulated charger
	OUTPUT RATING  MOTOR CONTROL UNIT  BATTERIES

### CHASSIS

FRAME	HybriCore™ Chassis features a robotic welded automotive ladder-style steel frame protected with a multi-step full-immersion phosphate treatment, electro-deposition epoxy-based coating, and an electrostatic applied polyester/urethane powder topcoat
BODY	Mold-in Polypropylene for Glacier and Sunstone colors. Custom-formulated thermoplastic olefin painted with a two-part top coat of high-luster automotive-grade polyurethane
STEERING	Self-compensating double reduction helical rack-and pinion
FRONT SUSPENSION	Tru-Trak II™ fully independent automotive-style strut suspension
REAR SUSPENSION	Swing arm with coil springs over hydraulic shock absorbers
BRAKES	Self-adjusting mechanical, rear wheel drum brakes
BUMPERS	Front and rear 5 mph energy-absorbing bumpers

### PERFORMANCE

MAX SPEED ADJUSTABLE	15.0 mph (24 km/h)
MINIMUM TURNING RADIUS	9.2 ft (2.8 m)



1270 Chastain Road Kennesaw, Georgia 30144 1.866.747.4027 YamahaGolfCar.com









